SIMCOE 3 FRONT LANE TOWNHOMES

ELEVATION A & B 2240 SQ. FT. ALTERNATIVE PLAN A 2250 SQ. FT.



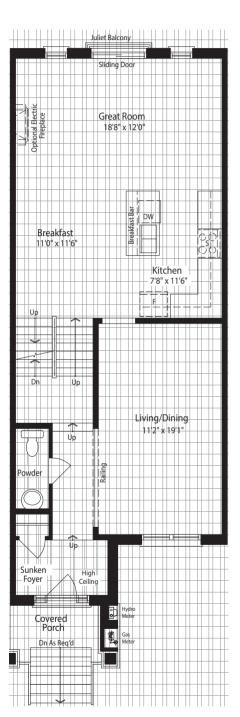


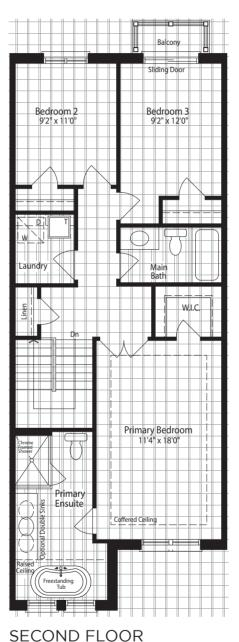






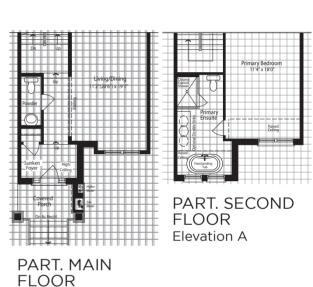


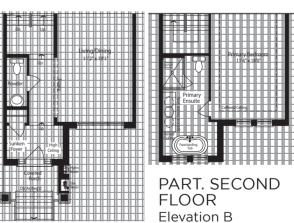




Elevation A

GROUND FLOOR Elevation A & B





PART. MAIN **FLOOR** Elevation B

Elevation A

MAIN FLOOR Elevation A